



SALINE AREA SCHOOLS EMPLOYEE BENEFITS GUIDE



JANUARY 1, 2024 - DECEMBER 31, 2024

WHAT'S INSIDE (BY PAGE)

			Section 1997
1	HEALTH INSURANCE TERMINOLOGY	16	LONG TERM DISABILITY
2	WELCOME TO ENROLLMENT	17-22	MESSA VOLUNTARY BENEFITS-LIFE & Indemnity Plans
3	WHO IS ELIGIBLE?	23	ADDITIONAL LIFE & AD&D COVERAGE-ADMINISTRATION STAFF
4	HOW TO ENROLL	24-28	VOLUNTARY BENEFITS- TERM LIFE + AD&D
5	COVERAGE COST SUMMARY	29	VOLUNTARY BENEFITS - LEGALSHIELD
6-11	ABC 1 + ABC 2 PLANS + BALANCE+ PLAN	30	MARPAI/ MAESTRO HEALTH FLEXIBLE SPENDING ACCOUNTS
12	HEALTH SAVINGS ACCOUNT	31	MEDICAL APPOINTMENT OPTIONS
13	DENTAL COVERAGE	32	MESSA CONTACT INFORMATION
14	VISION COVERAGE	33	WHO SHOULD YOU CALL
15	GROUP TERM LIFE		



HEALTH INSURANCE TERMINOLOGY

PREMIUM

The cost of your health plan. This cost is shared between you and the district. Your share of the premium is deducted from your paycheck.

DEDUCTIBLE

The amount you owe for covered health care services before your insurance begins to pay.

Medical/Dental/ Vision Deductible-resets on January 1st.

OUT OF POCKET MAXIMUM

The most you pay for covered medical services and prescriptions in a calendar year. This amount includes deductible, copayments and coinsurance.

COBRA	A federal law that allows you to temporarily keep health coverage after your employment ends and/or you are not eligible for FMLA. If you elect COBRA you pay 100% of premiums, including the share the employer used to pay.		
Copay	A fixed amount you pay for a medicaL visit or prescriptions until the Out of Pocket Max is met.		
Explanation of Benefits (EOB)	This is not a bill. A MESSA EOB shows you the costs associated with the services received including: what was billed, any discounts applied, what insurance pays, what you pay. If you owe the doctor or hospital, they'll invoice you. Comparing the invoice to the EOB is a good way to make sure you are getting billed correctly.		
Flex Spending Account (FSA)	FSA is a voluntary benefit that allows you to save and pay for healthcare and/or dependent day care expenses using pre-tax dollars. The income you choose to contribute to your FSA is tax exempt. Unused funds will be forfeited at the end of the plan year.		
Health Savings Account (HSA)	A tax-advantage savings account for qualifying medical expenses, HSA balances carry over from year to year and earn tax-free interest. HSA Contribution Limits for 2024: Single-\$4,150, Single +1/Family- \$8,300. To be eligible for a HSA, you must be covered by a High Deductible Health Plan.		
High Deductible Health Plan (HDHP)	The monthly premium is usually lower. A HDHP can be combined with a health savings account (HSA), which allows you to save and pay for qualifying medical expenses using pre-tax dollars. MESSA ABC Plans & BALANCE+ Plan are HDHP.		
In-Network vs. Out-Of-Network	Save money by choosing in-network doctors, hospitals and pharmacies. They have agreed to cap the amount charged to you. This is the same amount the provider has agreed to accept as payment in full from MESSA/Blue Cross Blue Shield of Michigan. If you go out-of-network, you are subject to out-of-network costs, deductibles, coinsurance, which is costly.		
Life Event	Certain events such as: marriage, birth/adoption, divorce, change in insurance need coverage (spouse loses coverage), etc. allow changes to be made to benefits mid-plan year. Events must be reported to Human Resources within 30 days of the event date. Requests submitted more than 30 days after the event date will not be processed until the next open enrollment period.		
Life Insurance	Protects your assets and may serve as income replacement to your beneficiary in the event something should happen to you.		
Long Term Disability (LTD)	LTD is included in our medical plans/packs. This benefit provides financial protection in the event of a loss of salary due to disability. The waiting period to apply and access this benefit is 90 days. Benefits begin on the latter of exhausting sick time. This benefit does not pay 100% of salary.		
Short Term Disability (STD)	STD is a voluntary benefit that provides short-term financiaL protection in the event of a loss of salary due to a disability. Your own available sick time would be applied first, then STD benefits. This benefit does not pay 100% of salary.		

WELCOME TO ENROLLMENT

Saline Area Schools continues to be dedicated to providing a comprehensive and competitive benefits package. Saline Area Schools offers employees a wide range obenefits, some of which you receive automatically, while others are optional.

During this time, you have the opportunity to make changes to your benefits for the upcoming plan year. Please remember, you cannot make changes to these elections during the year unless you experience a qualified family status change. All qualified family status changes (marriage, birth of a child, etc.) must be reported to Human Resources within 30 days of the event. We encourage you to review the material carefully, share it with your covered dependents and to ask any questions that you may have prior to electing the benefits. It is very important for you to make sure that you understand your benefits.

Tell us when you are Medicare Eligible: Please notify us when you or your dependents become eligible for Medicare. You can become eligible for Medicare based on age, declaration of total disability, or diagnosis of ESRD. We are required to contact the medical insurance carrier insurer to inform them of your Medicare status. Federal law determines whether Medicare or the health plan pay primary.



WHAT IS NEW?

 New medical plan offering for 2024; Balance+ w/ HSA and supplement plan coverage included

WHAT CHANGES CAN BE MADE EFFECTIVE JANUARY 1, 2024?

- MESSA Benefits: Enroll, terminate or modify individual and/or dependent coverage
- Voluntary Benefits: Enroll, terminate or modify benefits in your MESSA Portal, Legalshield, Lincoln Financial Group and or Flexible Spending Accounts

WHEN DOES ANNUAL OPEN ENROLLMENT START AND END?

 November 1st - November 12th, 2023 (benefits effective January 1, 2024)

ACTIVE ENROLLMENT REQUIRED			
*ACTIVE ENROLLMENT in MY-MESSA Account	This is an active enrollment- you must log into your MYMESSA Portal during open enrollment to re-elect your current plan, waive coverage or choose a different plan. Failure to actively participate during open enrollment may jeopardize your coverage for 2024. Enroll: MYMESSA Portal		
Marpai/Maestro Flex Spending Accounts-	Enroll: Marpai/ Maestro Flexible Spending Account Enrollment Form Dependent care FSA; max employee contribution \$5,000 Healthcare FSA; max employee contribution \$3,050 Limited Purpose (dental & vision)FSA \$3,050		
District Provided Cash In Lieu of medical coverage (CIL)- \$7600 District Provided Cash In Lieu(CIL)-\$3000 SAS employee covered by an SAS employee	Full time employees, who waive medical coverage during open enrollment may receive a collectively bargained Cash In Lieu benefit from the District when enrolling in at least single coverage of dental, vision, Negotiated life/ ADD and Long term Disability coverage. In order to qualify, upload documentation of having medical coverage to the Cash In Lieu Submission Form. Deadline to submit: 11/12/2023 Cash In Lieu Medical Form		
SELECTIONS THAT CARRY OVER EACH CALENDAR YEAR			

*UNLESS TERMED DURING OPEN ENROLLMENT PERIOD

Legal Shield- Legal & Identity Protection Plans Enroll: LegalShield Benefits Enrollment Site

Lincoln Financial Group- Voluntary Term Life Insurance Enroll: Lincoln Life Insurance Enrollment Form

Employee HSA Contribution

WHO IS ELIGIBLE?



ELIGIBILITY

MESSA Medical/Dental/Vision Benefits

- SAS employees regularly working 30+ hours per week eligible for medical, dental, and vision benefits through MESSA.
- SAS employees regularly working 20-29 hours per week are eligible for dental and vision benefits through MESSA.

Voluntary Benefits

• All SAS employees are eligible for voluntary benefits.

BENEFITS START DATE FOR SAS NEW HIRES:

You have up to 30 days <u>after</u> your benefit begin date to process. Enrollments that are not completed within 30 days of the benefit begin date will default to a Dental/Vision plan. If medical coverage is needed, the employee will have to wait until the next open enrollment period.

- Administrators Child Care and Unaffiliated: 1st day of the month coinciding with or next following your start date
- **Certified Staff:** Start date
- Classified Staff: 1st day of the month following completion of your 20 work day probationary period

WHO CAN BE COVERED

As a participant in the Saline Area Schools Employee Benefits Plan, you may choose coverage for:

- Yourself only (Single)
- Yourself and one dependent (Single +1)
- Yourself and two or more dependents (Family)

Eligible dependents are defined as your:

- Legal Spouse
- Natural Child(ren)
- Legally Adopted Child(ren)
- Stepchild(ren)
- Child(ren) over whom you have legal guardianship

Dependent Children are eligible for coverage through the end of the calendar year in which they turn 26 for medical, dental and vision benefits.

Dependent children includes children of the employees or spouse by birth, legal adoption, legal guardianship or children from a former marriage of whom the subscriber has custody.

QUALIFYING LIFE EVENT/MID-YEAR CHANGES

It is the employee's responsibility to notify the Human Resources Department of any change in status, such as a change in dependent status, within 30 days of the event. Requests for change which are submitted more than 30 days after the event will not be processed until the next open enrollment period.

Life Event Notifications:

- Birth/Adoption
- Marriage
- Divorce/Annulment
- Death in family
- Change in insurance coverage
- Loss of other health coverage

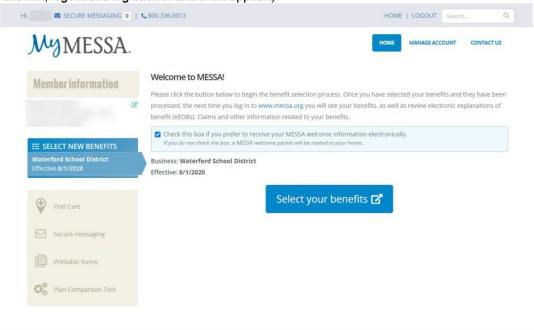


HOW TO ENROLL



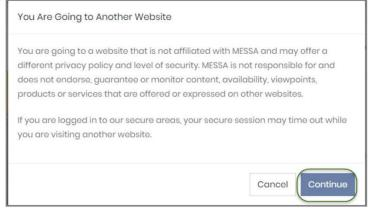
Accessing MESSA's Online Benefits Website

 Once logged in to your account, click on the "Select your benefits" link in blue box. (If you do not see this link, logout and log back in and it will appear.)



You will receive a pop-up letting you know that you are going to another website.

- Click "Continue".
- This will take you directly to MESSA's Online Benefits Website.



5 Revised 6/2/2023

COVERAGE COST SUMMARY



- Negotiated District contribution toward MESSA premium:
 - Single = \$7,384.62
 - Single + 1= \$15,021.80
 - o Family= \$20,723.35
 - Negotiated Cash In Lieu: \$7,600 for coverage outside of district
 - Negotiated Cash In Lieu: \$3,000 for SAS Employee covered by an SAS Employee
 - Cash in Lieu payments will be spread over **26 pays** for 52 week employees or **20 pays** for ₹52 week employees
- Per Pay Deduction Amount:
 - 52 Week/12 month Employees: divide employee amount by 26
 - <52 Week/10 month Employees: divide employee amount by 15 for the calendar year to account for the summer months of coverage
 - **January to June** the deduction will remain spread at 11 pays. The employee will pay 73% of benefit coverage for the year
 - **September- October** the deduction spread will be across 4 pays. The employee will pay the remaining 27% of benefit coverage for the year

Plan Name	Annual Premium Billed By MESSA	Saline Area Schools Annual Premium	Employee Annual Premium	52 week Employee per pay Deduction	< 52 Week Employee per pay Deduction
Waive/Opt Out of Medical Coverage \$7,600 Cash In Lieu Benefit SAS Employee covered by SAS Employee Waive/Opt Out of Medical Coverage \$3,000 Cash In Lieu Benefit	Single- \$970.80 Single +1-\$1,536.84 Family- \$2,534.88	Single- \$0 Single +1- \$0 Family- \$0	Single- \$970.80 Single +1-\$1,536.84 Family- \$2,534.88	Single-\$37.34 Single+1-\$59.11 Family-\$97.50	Single-\$64.72 Single+1-\$102.46 Family-\$168.99
NEW: BALANCE+ w/ Health Savings Account Deductible: \$1,600/\$3,200 Coinsurance 20% Supplemental plan coverage included	Single- \$ 7,850.16 Single +1- \$16,992.84 Family- \$21,764.64	Single- \$7384.62 Single +1- \$15,021.80 Family- \$20,723.35	Single- \$465.54 Single +1- \$1,971.04 Family- \$1,041.29	Single-\$17.91 Single+1-\$75.81 Family-\$40.05	Single-\$31.04 Single+1-\$131.40 Family-\$69.42
ABC Plan 1 Medical Plan w/ Health Savings Account (HSA) Deductible: \$1,600/\$3,200	Single- \$9,061.08 Single+1-\$19,717.44 Family- \$25,155.24	Single- \$7,384.62 Single +1- \$15,021.80 Family- \$20,723.35	Single- \$1,676.46 Single+1-\$4,695.64 Family- \$4,431.89	Single-\$64.48 Single+1-\$180.60 Family-\$170.46	Single-\$111.76 Single+1-\$313.04 Family-\$295.46
ABC Plan 2 Medical Plan w/ Health Savings Account (HSA) Deductible: \$2,000/\$4,000	Single- \$8,543.40 Single+1-\$18,552.60 Family- \$23,705.64	Single- \$7,384.62 Single +1- \$15,021.80 Family- \$20,723.35	Single- \$1,158.78 Single +1-\$3,530.80 Family- \$2,982.29	Single-\$44.57 Single+1-\$135.80 Family-\$114.70	Single-\$77.25 Single+1-\$235.39 Family-\$198.82





Benefit Summary

00 single/\$3,200 family	
9	
000 single/\$8,000 family	
Accident, Critical Illness, Hospital Indemnity	

Member cost-share for in-network medical services once deductible is met		
Copayments		
Teladoc virtual 24/7 care (for minor illnesses or injuries)	\$10	
Teladoc virtual mental health visit	\$10	
Teladoc virtual primary care visit	\$25	
Office visit (e.g., primary care physician, obstetrics and gynecology, and pediatric visits)	\$25	
Outpatient mental health and substance use disorder treatment	\$25	
Chiropractic and osteopathic manipulations	\$25 with a maximum of 12 visits (combined) per year	
Specialist visit	\$50	
Urgent care	\$50	
Emergency room	\$200, if not admitted	

Coinsurance: 20% for services and appointments that do not have copayments. Some examples below.
Ambulance services
Hospitalization
Surgery
Diagnostic laboratory, pathology and radiology

Physical therapy, occupational therapy, speech therapy, and therapeutic massage performed by an approved provider (e.g., chiropractor, MD, DO, etc.) Maximum of 30 visits (combined) per year

Inpatient mental health and substance use disorder treatment

Prior authorization required. Services, admissions and lengths of stay that do not have prior authorization will not be covered. Services must be medically necessary and provided by a payable provider.

Durable medical equipment (DME)

Must be prescribed by a physician and purchased from a payable DME provider. Purchases made online or from a retail store are not covered and will not be reimbursed.

- Supplemental plans and Rx plan



Complemental		
Supplemental plans		
MESSA's supplemental plans provide cash benefits in the event of a covered injury, illness or hospitalization for MESSA members and covered dependents. They are designed to work with your medical benefits to provide an extra layer of financial protection when you need it most. The payments you receive can be used to cover medical expenses, such as deductible, copayment or coinsurance, but they can also be used to cover bills, child care or anything else that can help relieve financial stress as you recover.		
Accident Plan	Accidents happen when you least expect them, and this plan can help you be more financially prepared. It pays you cash benefits when you are faced with a covered accidental injury on or off the job to help you stay on top of your bills while you recover. This plan includes an organized kids' sports rider that increases payable benefits by 25%.	
Critical Illness Plan	No one is truly ready to receive a diagnosis of a serious illness, but this plan pays cash benefits when you are diagnosed with a covered illness or condition after your coverage effective date. It helps relieve financial stress so you can focus on recovery. Members receive \$50 a year per covered individual for qualifying health screenings and preventive care, such as certain immunizations for children and adults, mammograms and colonoscopies.	
Hospital Indemnity Plan	This plan pays benefits when you have a hospital stay due to an illness, injury, surgery or childbirth. The plan pays a lump sum benefit for admission and a daily benefit for a covered hospital stay.	

MESSA Balance+ Rx plan			
Free preventive prescription drugs Covered at no charge — no deductible, no copayment and no coinsurance	Specific preventive medications mandated by federal law are covered 100%. Age and gender limits apply. MESSA Balance+ also features an expanded free preventive prescription drug list that includes and expands upon drugs and drug categories required by federal law; categories include alcohol dependence, breast cancer prevention, cholesterol, colonoscopy related, contraceptives, fluoride preparation, blood pressure lowering, prenatal vitamins, pre-exposure prophylaxis (PrEP) for HIV, and weight loss.		
Retail and optional mail order delivery	34-day supply; 90 days if prescribed. Specialty drugs are limited up to a 30-day supply.		
Prior authorization	Required for some medications to ensure compliance with FDA- approved safe prescribing guidelines. Your doctor will submit documentation to support the need for the prescription.		
Quantity limits	Applies to some medications to ensure patient safety and appropriate use.		
Step therapy	Required for some medications. Step therapy helps keep costs down while making sure you get the safest, most effective and reasonably priced medication available.		

Copayments and coinsurance (after deductible is met)		
Generic drugs \$10 34-day supply / \$30 90-day supply		
Preferred brand-name drugs	\$40 34-day supply / \$120 90-day supply	
Nonpreferred brand-name drugs	\$80 34-day supply / \$240 90-day supply	
Preferred specialty drugs (includes generic specialty and preferred brand specialty)	20% coinsurance with a maximum of \$150 for up to a 30-day supply	
Nonpreferred specialty drugs	20% coinsurance with a maximum of \$300 for up to a 30-day supply	

1475 Kendale Blvd., P.O. Box 2560 | East Lansing, MI 48826-2560 | 800-292-4910 | TTY: 888-445-5614 | messa.org



Rev. 08/16/23 Pr. 08/23 - 1,000





MESSA ABC Plan 1 Medical plan highlights



MESSA Account:Saline Area Schools, Part of Washtenaw County Consortium Employee Group: Administrators, Teachers, Childcare & Non Affiliated

In-network health care benefits for you and your covered dependents

All services must be medically necessary and performed by a payable provider.

This is a brief summary of in-network benefits. If you obtain medical services from an out-of-network provider without a referral from an in-network provider, you may have to pay 100 percent of the cost or the applicable out-of-network cost share amounts. For coverage details, go to messa.org to log in to your member account or call the MESSA Member Service Center at 800.336.0013 or TTY 888.445.5614.

Plan features	In-network
Annual deductible The amount you pay for health care services and prescription	Single coverage: \$1,600
drug purchases before your health insurance begins to pay. The annual deductible is based on the calendar year, Jan. 1 to	2-Person & Family coverage: \$3,200
Dec. 31.	*Your deductible is subject to change each Jan. 1 according to IRS rules governing HSA-qualified plans.
	*When two or more lives are covered under this plan, the entire family deductible must be met before claims are paid for any individual.
Medical coinsurance A fixed percentage you pay for a medical service.	0%
Prescription drug coverage Under federal law governing HSA-qualified plans, prescription drugs are subject to the deductible (other than MESSA's free preventive prescriptions). After deductible is met, applicable prescription copayments and/or coinsurance apply. See Free preventive prescriptions below.	ABC Rx
Annual out-of-pocket maximums The most you have to pay for covered medical services and prescriptions in a calendar year, including deductible, copayments and coinsurance. Charges above approved amount and charges for services not covered under the plan do not count toward the out-of-pocket maximum.	Single coverage: \$3,200 2-Person & Family coverage: \$6,400

In-network services covered at no cost to you

Free preventive prescriptions

MESSA ABC covers an extensive list of FREE preventive prescriptions that have no deductible, copayment or coinsurance, including cholesterol and blood pressure medications, weight loss medications, prenatal vitamins, contraceptives and many more.

Preventive care and prenatal care

Certain services such as annual exams, screenings, childhood and adult immunizations, certain preventive medications and prenatal doctor visits.

ABC PLAN 1



In-network services subject to deductible and applicable coinsurance		
Blue Cross online visit	Urgent care	
Office visit	Hospital emergency room (ER)	
Chiropractic services including modalities Up to 38 visits per calendar year.	Osteopathic manipulations Performed by an Osteopathic physician. Up to 38 visits per calendar year.	
Inpatient hospital	Autism - applied behavior analysis (ABA) services	
Outpatient physical, occupational and speech therapy Up to a combined benefit maximum of 60 visits per individual per calendar year.	Hearing aids There is a maximum benefit, adjusted annually based on the Consumer Price Index (CPI), for a hearing aid for each ear during a 36-month period.	
Hearing care Hearing related services performed by an M.D. or D.O.	Acupuncture Must be performed by an M.D. or D.O.	
Diagnostic lab and X-ray	Radiation and chemotherapy	
Allergy testing and therapy	Bariatric surgery	
Mental health and substance abuse - inpatient and outpatient care	Ambulance	
Medical supplies	Durable medical equipment (DME)	
Prosthetics and orthotics	Home health care	
Skilled nursing facility Up to a maximum of 120 days per calendar year.	Human organ transplant Must be performed at an approved facility.	

Home delivery of prescription medications

MESSA members can save time and money by ordering prescription medications through the Express Scripts mail order pharmacy. If your coverage includes a mandatory mail prescription rider, you must obtain most long-term maintenance medications from Express Scripts. For more information, go to messa.org to log in to your member account and link to the Express Scripts website. For general questions about your prescription coverage, call MESSA at 800.336.0013 or TTY 888.445.5614. For questions about a prescription order, call Express Scripts at 800.903.8346

Medical care outside the U.S.

MESSA members have access to doctors and hospitals with the BCBS Global Core program. You may want to visit the BCBS Global Core program's website (www.bcbsglobalcore.com) to find in-network providers prior to your departure.

Covered services and approved amounts

In-network providers bill BCBSM directly. Payments for covered services are based on BCBSM's approved amounts. Your liability is limited to the plan deductible, copayment and coinsurance requirements.

Out-of-network providers may or may not bill BCBSM directly. The member is responsible to the provider for any deductibles, copayments, coinsurance and amounts that are in excess of the approved amount for the services as predetermined by MESSA and BCBSM. These amounts may be substantial.

Medical benefits underwritten by Blue Cross Blue Shield of Michigan (BCBSM) & 4 Ever Life Insurance Company. BCBSM is an independent licensee of the Blue Cross and Blue Shield Association.

Life and accidental death & dismemberment insurance

Life insurance: \$5,000 policy for you.

Accidental death & dismemberment insurance (AD&D): \$5,000 policy for you.

AD&D terminates at age 65 or when employment ends, whichever comes later.

Life and AD&D insurance underwritten by Life Insurance Company of North America.



MESSA ABC Plan 2 Medical plan highlights



MESSA Account: Saline Area Schools, Part of Washtenaw County Consortium Employee Group:Administrators, Teachers, Child Care & Non Affiliated

In-network health care benefits for you and your covered dependents

All services must be medically necessary and performed by a payable provider.

This is a brief summary of in-network benefits. If you obtain medical services from an out-of-network provider without a referral from an in-network provider, you may have to pay 100 percent of the cost or the applicable out-of-network cost share amounts. For coverage details, go to messa.org to log in to your member account or call the MESSA Member Service Center at 800.336.0013 or TTY 888.445.5614.

Plan features	In-network
Annual deductible The amount you pay for health care services and prescription drug purchases before your health insurance begins to pay. The annual deductible is based on the calendar year, Jan. 1 to Dec. 31.	Single coverage: \$2,000 2-Person & Family coverage: \$4,000 *When two or more lives are covered under this plan, the entire family deductible must be met before claims are paid for any individual.
Medical coinsurance A fixed percentage you pay for a medical service.	0%
Prescription drug coverage Under federal law governing HSA-qualified plans, prescription drugs are subject to the deductible (other than MESSA's free preventive prescriptions). After deductible is met, applicable prescription copayments and/or coinsurance apply. See Free preventive prescriptions below.	ABC Rx
Annual out-of-pocket maximums The most you have to pay for covered medical services and prescriptions in a calendar year, including deductible, copayments and coinsurance. Charges above approved amount and charges for services not covered under the plan do not count toward the out-of-pocket maximum.	Single coverage: \$3,000 2-Person & Family coverage: \$6,000

In-network services covered at no cost to you

Free preventive prescriptions

MESSA ABC covers an extensive list of FREE preventive prescriptions that have no deductible, copayment or coinsurance, including cholesterol and blood pressure medications, weight loss medications, prenatal vitamins, contraceptives and many more.

Preventive care and prenatal care

Certain services such as annual exams, screenings, childhood and adult immunizations, certain preventive medications and prenatal doctor visits.

ABC PLAN 2



In-network services subject to deductible and applicable coinsurance		
Blue Cross online visit	Urgent care	
Office visit	Hospital emergency room (ER)	
Chiropractic services including modalities Up to 38 visits per calendar year.	Osteopathic manipulations Performed by an Osteopathic physician. Up to 38 visits per calendar year.	
Inpatient hospital	Autism - applied behavior analysis (ABA) services	
Outpatient physical, occupational and speech therapy Up to a combined benefit maximum of 60 visits per individual per calendar year.	Hearing aids There is a maximum benefit, adjusted annually based on the Consumer Price Index (CPI), for a hearing aid for each ear during a 36-month period.	
Hearing care Hearing related services performed by an M.D. or D.O.	Acupuncture Must be performed by an M.D. or D.O.	
Diagnostic lab and X-ray	Radiation and chemotherapy	
Allergy testing and therapy	Bariatric surgery	
Mental health and substance abuse - inpatient and outpatient care	Ambulance	
Medical supplies	Durable medical equipment (DME)	
Prosthetics and orthotics	Home health care	
Skilled nursing facility Up to a maximum of 120 days per calendar year.	Human organ transplant Must be performed at an approved facility.	

Home delivery of prescription medications

MESSA members can save time and money by ordering prescription medications through the Express Scripts mail order pharmacy. If your coverage includes a mandatory mail prescription rider, you must obtain most long-term maintenance medications from Express Scripts. For more information, go to messa.org to log in to your member account and link to the Express Scripts website. For general questions about your prescription coverage, call MESSA at 800.336.0013 or TTY 888.445.5614. For questions about a prescription order, call Express Scripts at 800.903.8346

Medical care outside the U.S.

MESSA members have access to doctors and hospitals with the BCBS Global Core program. You may want to visit the BCBS Global Core program's website (www.bcbsglobalcore.com) to find in-network providers prior to your departure.

Covered services and approved amounts

In-network providers bill BCBSM directly. Payments for covered services are based on BCBSM's approved amounts. Your liability is limited to the plan deductible, copayment and coinsurance requirements.

Out-of-network providers may or may not bill BCBSM directly. The member is responsible to the provider for any deductibles, copayments, coinsurance and amounts that are in excess of the approved amount for the services as predetermined by MESSA and BCBSM. These amounts may be substantial.

Medical benefits underwritten by Blue Cross Blue Shield of Michigan (BCBSM) & 4 Ever Life Insurance Company. BCBSM is an independent licensee of the Blue Cross and Blue Shield Association.

Life and accidental death & dismemberment insurance

Life insurance: \$5,000 policy for you.

Accidental death & dismemberment insurance (AD&D): \$5,000 policy for you.

AD&D terminates at age 65 or when employment ends, whichever comes later.

Life and AD&D insurance underwritten by Life Insurance Company of North America.

HEALTH SAVINGS ACCOUNT (ABC PLAN 1 & 2 & BALANCE+)



What is a Health Savings Account (HSA)?

A HSA combines a high-deductible health insurance plan with a tax-free individually owned savings account. Money in the savings account can help pay for your qualified medical expenses, or you can save and use it for qualified medical expenses once you retire. The balance in your health savings account rolls over from year-to-year, and the account earns interest and is yours to keep, even if you leave the District.

What are the Benefits of a Health Savings Account (HSA)?

HSAs are designated to provide participants with triple federal tax benefits. The following are tax-free:

- HSA contributions
- Interest and other earnings on HSA contributions; and
- Amounts distributed from an HSA for qualified medical expenses.

Who is Eligible for a Health Savings Account (HSA)?

- Covered by a high-deductible health plan (HDHP); ABC plan & Balance+
- Not enrolled under another medical plan that is not a HDHP;
- Not entitled to (eligible for AND enrolled in) Medicare benefits; and Not eligible to be claimed on another person's tax return.

Rules for the HSA are governed by the Internal Revenue Service (IRS) and failure to comply with those rules can result in penalties and/or additional 6% excess tax responsibility.

EMPLOYEE CONTRIBUTIONS

You may make contributions to your HSA through regular payroll deductions. You may change the amount you contribute through payroll at any time.

Please see go to our district website under the Human Resources page to set up your contribution.

EMPLOYER CONTRIBUTIONS

Administrators, Classified, Certified and Unaffiliated Staff are eligible for a designated contribution from the district.

Contribution Amounts: \$1,000 (Single), \$2,000 (Single +1/Family)

HSA Contribution Limits for 2024: Single-\$4,150, Single +1/Family-\$8,300

4 TAX ADVANTAGES OF HSA'S

100% DEDUCTIBLE
CONTRIBUTIONS UP
TO A LEGALLY
MANDATED
MAXIMUM AMOUNT

MONEY WITHDRAWN
FOR MEDICAL
SPENDING NEVER
FALLS UNDER
TAXABLE INCOME

TAX DEFERRED INTEREST EARNINGS

TAX FREE INTEREST EARNINGS, IF MONEY IS SPENT ON HEALTH CARE COSTS

DENTAL COVERAGE



MESSA Dental plan highlights

MESSA .

1475 Kendale Blvd. PO Box 2560
East Lansing, Michigan 48826-2560
517.332.2581 • 800.292.4910

MESSA Account: Saline Area Schools, Part of Washtenaw County Consortium Employee Group: 862C WCC - Teachers, 862E Admin/ Non affiliated, Child Care

Group/Subgroup:

MESSA dental plans are underwritten and administered by Delta Dental of Michigan, a non-profit dental care corporation known for its high quality dental programs. Delta Dental contracts with dentists throughout the U.S. to provide high quality care and 90% of Michigan dentists are in the Delta Dental provider network. MESSA members can easily locate Delta Dental contracting providers by visiting **www.messa.org** and using the provider directory search provided by Delta Dental.

Diagnostic & Preventive Services 00%	Basic Services	Major Services	Orthodontics
	80%	80%	80%
Oral Examination Prophylaxes Topical Fluoride* Brush Biopsy Emergency Pallative 2 Cleanings in 12 Months Fluoride treatments are payable twice in any period of 12 consecutive months for people up to age 19. Rider (If neither box below is checked, you do not have this coverage.) 3 Cleanings in 12 Months 4 Cleanings in 12 Months	Radiographs (x-rays)* Restorative Crowns** Oral Surgery Endodontic Services — treatment for diseased or damaged nerves. Periodontic Services — treatment for diseases of the gum and teeth-supporting structures. * Bitewing x-rays are payable once in any period of 12 consecutive months. Full mouth panograph is payable once in 5 years. ** Payable once in any 5-year period on the same tooth. Rider (If the box below is not checked, you do not have this coverage.) Sealants: payable on occlusal surface of first permanent molars for patients up to age 9 and for second permanent molars for patients up to age 14 that are free from	Procedures for the construction of fixed bridgework, enosteal implants, partial and complete dentures. Payable once in any 5-year period for the same appliances.	Necessary treatment and procedures required for the correction of abnormal bite. Orthodontic exam, radiographs and extractions are covered under Diagnostic & Preventive Services and Basic Services. Rider (If the box below is not checked, you do not have this coverage.) Adult orthodontics: removes the age 19 restriction on Orthodontics coverage.

For a complete listing of exclusions and limitations that apply to the plan, refer to the Delta Dental of Michigan certificate booklet.

VISION COVERAGE



VSP 3 G Benefits

MESSA Account: Saline Area Schools, Part of Washtenaw County

Consortium Employee Group: 862C WCC - Teachers/ 862E Admin/

Non affiliated/ Child care

In-network providers

Most eye doctors are in VSP's Signature network. Staying in-network makes sure you get the most value from your benefits and limits your out-of-pocket costs. In-network doctors bill VSP directly as a convenience to you. A directory of Signature network doctors is available at messa.org/vision or www.vsp.com. Call VSP member services at 800.877.7195 for assistance.

MESSA 2 1475 Kendale Blvd. PO Box 2560 East Lansing, Michiga 48826-2560 517.332.2581 • 800.292.4910

Out-of-network providers (Maximum reimbursement to patient)

If you choose to see a doctor who is not in the VSP Signature network, your out-of-pocket costs will likely be higher and you must submit the itemized receipts to VSP for reimbursement. For more information, visit www.vsp.com or call VSP member services at 800.877.7195.

Benefit	In-network provider	Out-of-network provider maximum allowance
Examination		
Optometrist Ophthalmologist	No copayment No copayment	\$35 \$45
Contact lenses (includes examination)		
Elective lenses to improve vision	\$135 allowance	\$115
Medically necessary - to correct keratoconus, irregular astigmatism, irregular corneal curvature or vision to 20/70 in the better eye	MESSA pays 100% of the approved amount	\$200
Eyeglass frames	\$130 allowance	\$55
Eyeglass lenses		
Single vision Bifocal Trifocal Lenticular	MESSA pays 100% of the approved amount	\$38 \$60 \$72 \$108
Eyeglass lens enhancements		
Rose #1 or #2 tint Rimless Oversize Blended Photochromic	MESSA pays 100% of the approved amount	Member must pay the difference between the approved amount and the provider charge
Progressive	Not covered	
Tinted Single vision Bifocal Trifocal Lenticular	MESSA pays 100% of the approved amount	\$42 \$70 \$84 \$118
Polarized		
Single vision Bifocal Trifocal Lenticular	MESSA pays 100% of the approved amount	\$56 \$90 \$110 \$138

GROUP TERM LIFE



MESSA Group Term Life Insurance plan highlights

Underwritten by Life Insurance Company of North America



MESSA Account: Saline Area Schools, Part of Washtenaw County Consortium

This is a brief summary of your coverage available under MESSA's Group Term Life and AD&D policy. Please refer to your Life & Accident Insurance Certificate Booklet for complete information.

Plan features	Definition	Your Coverage
Group Term Life Insurance	The amount of your Group Term Life Insurance coverage.	\$45,000
Group AD&D Insurance	The amount of your Accidental Death and Dismemberment (AD&D) coverage.	\$45,000
Group Dependent Term Life Insurance: SPOUSE	This provides a life benefit equal to 50% of the member's benefit (not to exceed \$25,000) for the spouse and does not contain AD&D benefits.	N/A
Group Dependent Term Life Insurance: CHILD(REN)	This provides a life benefit equal to 25% of the member's benefit (not to exceed \$12,500) for all eligible children and does not contain AD&D benefits.	N/A

It is important to note that Group Term Life Insurance in excess of \$50,000 and Group Dependent Term Life Insurance (if the benefit exceeds \$2,000) are taxable benefits.

LONG TERM DISABILITY COVERAGE



MESSA Group LTD Plan Benefit Highlights

Underwritten by Life Insurance Company of North America

MESSA .

1475 Kendale Blvd. PO Box 2560
East Lansing, Michigan 48826-2560
517.332.2581 • 800.292.4910

F

MESSA Account: Saline Area Schools, Part of Washtenaw County Consortium Employee Group: 862E WCC - Administrators/ Non affiliated & 862C WCC Teachers/ FT Support Staff

Long Term Disability (LTD) insurance provides benefits at a percentage of a member's salary in the event of total disability. Benefits begin after the satisfaction of a waiting period and continue as long as the member remains totally disabled as described under "Maximum Benefit Period" in the LTD certificate booklet.

This is a brief summary of your coverage available under MESSA's Group LTD insurance. Refer to the actual certificate booklet for complete information.

Plan Features	Definition	Your Coverage
Pre-Existing Conditions Waived	Medical conditions for which the advice or treatment was received prior to effective date of coverage are included. However, doctor-verified disabilities in effect prior to the effective date would be excluded.	Yes
Waiting Period	Calendar Day (CD): The waiting period is based on actual calendar days. Work Day (WD): The waiting period is based on the consecutive number of contracted work days. Modified Fill (MF): Benefits begin on the latter of exhaustion of sick time/ bank or the specified number of calendar/work day waiting period. Straight Wait (SW): Benefits begin after the specified number of calendar/ work day waiting period.	90 CDMF
Benefit Level	Percent of covered salary.	66 2/3 %
Maximum Benefit Level	Monthly benefit up to the maximum amount bargained.	\$5,000
Minimum Maximum Benefit	There is a minimum monthly benefit of 5% of the gross monthly benefit or \$50, whichever is greater, after all offsets are applied, not to exceed the maximum monthly benefit.	5 %
Offsets	Benefits are reduced by any income the employee receives or is entitled to receive such as vacation pay, salary continuation, workers' compensation, full auto wage loss benefit, any employer-paid group plan, retirement benefits you receive from your employer's retirement or pension plan, including Michigan Public School Employees' Retirement System (MPSERS), short-term disability, and others.	
Social Security Offsets	Primary: Social security retirement and social security disability are offsets. Family: Any social security disability benefits received by the employee's family due to the employee's disability is an offset.	Primary
Freeze on Offsets	Monthly disability benefits will not be reduced because of automatic, statutory or general cost of living increases in income from other sources after MESSA's initial benefit determination for each specified offset has been made. The exception to this is an unsuccessful return to work with increased salary, social security and retirement cost of living.	Yes
COLA	An employee's benefit may be increased while on claim due to increase in the cost of living. The increase is based on changes in the Consumer Price Index as of January 1 each year and is payable on the anniversary of the commencement of benefit payment. There is a maximum annual increase of 3%.	No
Disability benefits may be payable during continuous disability. After the own occupation period, a member must be unable to perform any occupation for which he/she is qualified by training, experience or education. Benefits may be payable up to age 65. For benefits commencing at or after age 60, please see your benefit schedule.		2 Years
Mental / Nervous Conditions	These conditions are covered as any other illness unless you have a 2-year aggregate limitation.	2-year limitation
Alcoholism / Drug Abuse	These conditions are covered as any other illness unless you have a 2-year aggregate limitation.	2-year limitation

For additional information please call MESSA's Disability Department at 800,247,6951.

MESSA VOLUNTARY BENEFITS



For education employees

messa.org

MESSA gives you options







Take time now to re-evaluate your family's financial protection needs. The following is a summary of MESSA's variable options, along with monthly contribution rates for each plan.

Group Basic Term Life Insurance

- >> \$5,000 term life insurance benefit.
- » Includes corresponding accidental death and dismemberment benefits. The AD&D portion terminates when you reach age 65.
- » Available during open enrollment, and without medical evidence of insurability.

Note: If you do not enroll in a MESSA medical plan, you must enroll in group basic term life insurance in order to enroll in other optional coverage, with the exception of supplemental plans.

Group Dependent Life Insurance

- » Available only with Group Basic Term Life or a medical plan.
- » Provides lump sum benefit of \$2,000 for a spouse and \$2,000 for each child. A child is eligible for coverage from 14 days of age through the calendar year they turn 25, if unmarried and dependent on you for majority of support. Benefit may continue past the age of 25 if the child is approved by MESSA as having a physical or intellectual impairment, is unmarried, dependent upon you for a majority of their support and is incapable of self-sustaining employment by reason of their physical or intellectual impairment.

Group Supplemental Term Life Insurance

- » Available only with Group Basic Term Life or a medical plan.
- >> You may select one of the options below:

Fixed amount

- You may purchase \$10,000, \$20,000, \$30,000 or \$40,000 in term life insurance benefits.
- Includes corresponding AD&D benefits.
- Medical evidence of insurability is not required if you are a new MESSA member electing coverage for the first time or if you want to increase your existing fixed amount by \$10,000.
- Medical evidence of insurability is required if you did not enroll in this coverage within 31 days following the date you first became eligible or if you elect to increase coverage by more than \$10,000.
- Insurance ends the first day of the calendar month in which you become age 65.
 However, for a person over age 65 and actively employed, insurance ends upon cessation of active employment.

Times salary

 You may purchase an amount of term life insurance benefits determined by a multiple

MESSA VOLUNTARY BENEFITS- LIFE



- of 1, 2, 3 or 4 times your salary, up to a maximum of \$150,000.
- · Includes corresponding AD&D benefits.
- Medical evidence of insurability is not required when enrolling in up to \$75,000 in coverage.
- Medical evidence of insurability is required when selecting over \$75,000 in coverage.
- Insurance ends the first day of the calendar month in which you become age 65. However, for a person over age 65 and actively school employed, insurance ends upon cessation of active school employment.

Group Survivor Income Insurance

- » Available only with Group Basic Term Life or a medical plan, subject to age and family status requirements on spouse and children.
- » Net monthly benefit: \$400 spouse; \$200 child(ren)

Spouse benefit

 Spouse is eligible until the day before their 65th birthday; benefit will continue until the spouse remarries or dies.

Child benefit

 Children receive benefits until age 25, get married or the member's spouse dies, whichever occurs first. Benefit may continue past the age of 25 if the child is approved by MESSA as having a physical or intellectual impairment, is unmarried, dependent upon you for a majority of their support and is incapable of self-sustaining employment by reason of their physical or intellectual impairment.

Group Short Term Disability Income Insurance

If you need financial protection in the event of a loss of salary due to a disability because you have inadequate sick days to fill in your district's long-term disability waiting period, or your district has no LTD coverage.

- » Available only with Group Basic Term Life or a medical plan.
- » Can select a weekly benefit ranging from \$20 to \$700, provided the amount selected does not exceed the weekly benefit corresponding to your

- contracted annual salary. (Contracted annual salary includes only basic earnings and does not include any other compensation.)
- » Benefits are not payable during a summer vacation period unless it is medically necessary for you to be house-confined or hospitalconfined. If a disability commences within 30 days from the date of an accidental injury, it is not necessary to be house- or hospital-confined.
- » Any condition for which you received advice or treatment within three months prior to the effective date of insurance will not be covered until after expiration of the earlier of the following:
 - A period of three consecutive months ending on or after the effective date of insurance if during this time no medical treatment or service, including prescribed drugs or medicines, has been received in connection with the illness or injury; or
 - A period of six consecutive months if during this time the employee has been continuously insured and there has been no loss of time from active employment due to the preexisting condition; or
 - A period of 12 consecutive months if during this time the employee has been continuously insured for these benefits.
- » Choice of either seven-day or 28-day waiting period with benefits beginning on either the eighth day or the 29th day.
- » Duration of benefits:
 - Maximum period of payment is 52 weeks.
 Benefits are payable during the maximum
 period of payment providing you are wholly
 and continuously unable to perform any
 and every duty pertaining to your regular
 occupation and you are under the regular care
 and attendance of a physician.
- » Maternity disability is treated the same as any other illness.
- » Benefits will be reduced by any income a member receives or is entitled to receive from an employer, workers' compensation, MPSERS, Social Security (including Social Security retirement benefits) or any employer-paid group benefit plan. Benefits are generally payable only after you've exhausted your sick days.

MESSA VOLUNTARY BENEFITS- LIFE



- » Benefits are not payable for disability due to:
 - Self-inflicted injuries if intentional or while insane
 - War
 - Participation in the committing of a felony
 - · Cosmetic surgery unless:
 - Caused by accidental bodily injury sustained while insured or an active illness contracted while insured, and
 - You have been continuously insured under this program since such injury was sustained or such illness was contracted.

Group Long Term Disability Income Insurance

To continue disability income protection beyond 52 weeks if your district has no LTD coverage.

Important: If you are enrolled in an employersponsored long-term disability plan, you should know that enrollment in MESSA's optional longterm disability plan may be of limited value. If you have any questions or concerns, be sure to contact your MESSA field representative.

- » Available only with Group Basic Term Life Insurance or a medical plan.
- » Can select a monthly benefit ranging from \$100 to \$1,500 provided the amount selected does not exceed the monthly benefit corresponding to your contracted annual salary. (Contracted annual salary includes only basic earnings and does not include any other compensation.)
- » The amount of the monthly benefit will be offset by any disbursement from any annuity, retirement or pension plan, or life insurance plan because of disability from any employer. It will also be offset by Social Security benefits, any salary, wages, commissions, or other periodic employer disability plan benefits or similar disbursement (i.e., workers' disability compensation).
- » Any condition for which you received advice or treatment within three months prior to the effective date of insurance will not be covered until after expiration of the earlier of the following:

- A period of three consecutive months ending on or after the effective date of insurance if during this time no medical treatment or service, including prescribed drugs or medicines, has been received in connection with the illness or injury; or
- A period of 12 consecutive months if during this time the employee has been continuously insured for these benefits.
- » Waiting period: 52 consecutive weeks of disability.
- » Must be wholly and continuously unable to perform any and every duty pertaining to your regular occupation while you are under the regular care and attendance of a physician.
- » Duration of benefits:
 - Option 1: Benefits may be provided up to five years but not beyond the day before your 70th birthday.
 - Option 2: Benefits may be provided until the day before your 70th birthday.
 - Disability due to mental or nervous disorder:
 Benefits are limited and payable for two years
 during any one period of disability, but not
 beyond the day before your 70th birthday.
- » Benefits are not payable for disability due to:
 - Self-inflicted injuries if intentional or while insane
 - War
 - · Participation in the committing of a felony
 - · Cosmetic surgery unless:
 - Caused by accidental bodily injury sustained while insured or an active illness contracted while insured, and
 - You have been continuously insured under this program since such injury was sustained or such illness was contracted.

MESSA VOLUNTARY BENEFITS- INDEMNITY PLANS



Supplemental Plans

Critical Illness Coverage

- » Benefits paid when diagnosed with a covered serious illness or condition.
- We benefits to pay out-of-pocket medical costs or personal expenses.
- » Select between two plans:
 - Critical Illness
 - Critical Illness Plus
- » Plan highlights:
 - · HSA eligible
 - · Cash paid directly to you
 - · Pre-existing conditions waived
- » Plan features:
 - · Subsequent critical illness diagnosis benefit
 - · Recurrence critical illness diagnosis benefit
 - · Recurrence cancer (invasive) diagnosis benefit
 - Recurrence carcinoma (non-invasive) diagnosis benefit
 - · Health screening benefit
 - Portable coverage should employment terminate
- » Premium discount for non-tobacco users.
- » Coverage available for member, spouse and dependents under the age of 26.

Hospital Indemnity Coverage

- » Pays benefits when you have a planned or unplanned hospital stay.
- » Lump-sum benefit for admission; daily benefit for covered hospital stay.
- We benefits to help pay out-of-pocket medical costs or personal expenses.
- » Select between two plans:
 - · Hospital Indemnity
 - · Hospital Indemnity Plus
- » Plan highlights:
 - HSA eligible
 - Cash paid directly to you
 - Pre-existing conditions waived

» Plan features:

- Lump-sum payment for first day of inpatient stay
- Daily benefit payment beginning the second day
- Increased per day payment in an intensive care unit (ICU)
- Waiver of premium
- Portable coverage should employment terminate
- » Coverage available for member, spouse and dependents under the age of 26.

Accident Coverage

- » Pays benefits for covered minor and serious injuries due to accident.
- We benefits to help pay out-of-pocket medical costs or personal expenses.
- » Select between two plans:
 - Accident
 - Accident Plus
- » Plan highlights:
 - · HSA eligible
 - · Cash benefits paid directly to you
- » Plan features:
 - Full schedule of benefits payable for accidental injuries, including initial and follow-up treatment, medical imaging, surgeries and more
 - · Coverage applies both at home and at work
 - Organized sports rider (children only)
 - Waiver of premium
 - Portable coverage should employment terminate
- » Coverage available for member, spouse and dependents under the age of 26.

Important: Members enrolled in MESSA Balance+ medical coverage are automatically enrolled in all three supplemental plans at no additional cost.

MESSA VOLUNTARY BENEFITS-



Monthly contribution rates for optional coverage

The Group Dependent Life Insurance and/or the coverages below are available only in addition to a MESSA health insurance plan or the Group Basic Term Life Insurance

LIFE COVERAGE

\$5,000 GROUP BASIC TERM LIFE INSURANCE AND AD&D Available only if not enrolled in MESSA medical plan.

Monthly rate: \$2.19

\$2,000 GROUP DEPENDENT LIFE INSURANCE

Monthly rate: \$1.38

\$2,000 for spouse, and \$2,000 for each eligible dependent.

FIXED AMOUNT SUPPLEMENTAL TERM LIFE

The monthly rate is based on your age on Jan. 1 of the current year.

\$10,000 LIFE AND AD&D)
UNDER AGE 40	\$1.40
AGE 40-49	\$2.79
AGE 50-59	\$6.05
AGE 60-64	\$10.70
AGE 65-69	\$16.28
AGE 70-74	\$27.90
AGE 75 AND OLDER	\$40.92

\$20,000 LIFE AND AD&I)
UNDER AGE 40	\$2.79
AGE 40-49	\$5.58
AGE 50-59	\$12.09
AGE 60-64	\$21.39
AGE 65-69	\$32.55
AGE 70-74	\$55.80
AGE 75 AND OLDER	\$81.84

\$30,000 LIFE AND AD&I)
UNDER AGE 40	\$4.19
AGE 40-49	\$8.37
AGE 50-59	\$18.14
AGE 60-64	\$32.09
AGE 65-69	\$48.83
AGE 70-74	\$83.70
AGE 75 AND OLDER	\$122.76

\$40,000 LIFE AND AD&I)
UNDER AGE 40	\$5.58
AGE 40-49	\$11.16
AGE 50-59	\$24.18
AGE 60-64	\$42.78
AGE 65-69	\$65.10
AGE 70-74	\$111.60
AGE 75 AND OLDER	\$163.68

TIMES SALARY SUPPLEMENTAL TERM LIFE | Rates per \$1,000 Life and AD&D

Calculate Times Salary monthly cost: Multiply your contractual annual salary by the level of coverage selected (1, 2, 3, or 4 times salary), divide by 1,000, then multiply by the rate from the Times Salary rate chart.

UNDER AGE 40	\$0.14
AGE 40-49	\$0.28
AGE 50-59	\$0.60
AGE 60-64	\$1.07

AGE 65-69	\$1.63
AGE 70-74	\$2.79
AGE 75 AND OLDER	\$4.09

GROUP SURVIVOR INCOME INSURANCE

The monthly rate is based on your age on Jan. 1 of the current year.

\$2.96
\$3.91
\$5.47
\$8.28

AGE 45-49	\$11.57
AGE 50-54	\$14.69
AGE 55 AND OLDER	\$17.58

GROUP SHORT TERM DISABILITY INCOME INSURANCE

Benefits are reduced by other income. Waiting period must be satisfied regardless of cause. You may select any amount of weekly benefit in the table below as long as your contracted annual school salary is at least as great as the amount shown in the annual salary column.

ANNUAL SALARY	WEEKLY BENEFIT	8TH DAY	29TH DAY
\$1,300	\$20.00	\$2.00	\$1.40
\$2,600	\$40.00	\$4.00	\$2.80
\$3,900	\$60.00	\$6.00	\$4.20
\$5,200	\$80.00	\$8.00	\$5.60
\$6,500	\$100.00	\$10.00	\$7.00
\$8,000	\$120.00	\$12.00	\$8.40
\$9,500	\$140.00	\$14.00	\$9.80
\$11,000	\$160.00	\$16.00	\$11.20
\$12,500	\$180.00	\$18.00	\$12.60
\$14,000	\$200.00	\$20.00	\$14.00
\$15,500	\$220.00	\$22.00	\$15.40
\$17,000	\$240.00	\$24.00	\$16.80
\$18,500	\$260.00	\$26.00	\$18.20
\$20,000	\$280.00	\$28.00	\$19.60
\$21,500	\$300.00	\$30.00	\$21.00
\$23,000	\$320.00	\$32.00	\$22.40
\$24,500	\$340.00	\$34.00	\$23.80
\$26,000	\$360.00	\$36.00	\$25.20
\$27,500	\$380.00	\$38.00	\$26.60
\$29,000	\$400.00	\$40.00	\$28.00
\$30,500	\$420.00	\$42.00	\$29.40
\$32,000	\$440.00	\$44.00	\$30.80
\$33,500	\$460.00	\$46.00	\$32.20
\$35,000	\$480.00	\$48.00	\$33.60
\$36,500	\$500.00	\$50.00	\$35.00
\$38,000	\$520.00	\$52.00	\$36.40
\$39,500	\$540.00	\$54.00	\$37.80
\$41,000	\$560.00	\$56.00	\$39.20
\$42,500	\$580.00	\$58.00	\$40.60
\$44,000	\$600.00	\$60.00	\$42.00
\$45,500	\$620.00	\$62.00	\$43.40
\$47,000	\$640.00	\$64.00	\$44.80
\$48,500	\$660.00	\$66.00	\$46.20
\$50,000	\$680.00	\$68.00	\$47.60
\$51,500	\$700.00	\$70.00	\$49.00

MESSA VOLUNTARY BENEFITS-



GROUP LONG TERM DISABILITY INCOME INSURANCE

Important – If you are enrolled in an employer-sponsored long term disability plan, you should know that enrollment in this plan may be of limited value. If you have any questions or concerns, be sure to contact your MESSA field representative.

You may elect one \$100 monthly benefit unit for each \$2,000 of annual salary up to \$30,000 (for a maximum of 15 units). The monthly benefit elected can be less than the amount allowed based on your salary, but not more. You must also elect a Maximum Benefit Period. This plan has a 52-week waiting period.

Option 1: Benefits may be provided up to five years but not beyond the day before your 70th birthday.

Option 2: Benefits may be provided, but not beyond the day before your 70th birthday.

Benefits are payable for two years during any one period of disability due to a mental or nervous disorder, but not beyond the day before your 70th birthday.

Determine the amount of monthly benefit you would like: Contractual annual salary divided by \$2,000 equals the number of \$100 benefits you may select (maximum of 15 \$100 benefit units allowed).

Calculate the cost for optional LTD: multiply the number of units you would like to purchase by the rate (based on your age) for the plan option you would like.

Monthly rate for each \$100 monthly benefit unit

	OPTION 1	OPTION 2
UNDER AGE 40	\$0.20	\$0.30
AGE 40-49	\$0.50	\$0.80
AGE 50 AND OLDER	\$1.40	\$2.10

SUPPLEMENTAL PLANS			
3-PLAN BUNDLE			
	SINGLE	2-PERSON	FULL-FAMILY
OPTIONAL ACCIDENT OPTIONAL CRITICAL ILLNESS OPTIONAL HOSPITAL INDEMNITY	\$29.69	\$49.63	\$64.41

Members enrolled in MESSA Balance+ medical coverage are automatically enrolled in all three supplemental plans at no additional cost.

A LA CARTE

AGE 45-49 AGE 50-54

AGE 55-59

AGE 60-64

AGE 65-69

AGE 70 AND OLDER

	SIN	GLE	2-PE	RSON	FULL-	FAMILY
		PLUS		PLUS		PLUS
OPTIONAL ACCIDENT	\$7.79	\$11.60	\$14.04	\$20.98	\$19.25	\$29.35
OPTIONAL HOSPITAL INDEMNITY	\$13.54	\$20.48	\$23.57	\$35.59	\$33.84	\$51.19
OPTIONAL CRITICAL ILLNESS		PLUS		PLUS		PLUS
Non-Tobacco						
UNDER AGE 20	\$1.99	\$2.97	\$3.47	\$5.04	\$4.85	\$7.17
AGE 20-24	\$2.33	\$3.65	\$3.96	\$6.04	\$5.35	\$8.16
AGE 25-29	\$2.86	\$4.70	\$4.68	\$7.47	\$6.06	\$9.60
AGE 30-34	\$3.50	\$5.99	\$5.62	\$9.34	\$7.00	\$11.47
AGE 35-39	\$4.48	\$7.96	\$7.06	\$12.23	\$8.44	\$14.36
AGE 40-44	\$6.23	\$11.44	\$9.64	\$17.38	\$11.02	\$19.51
AGE 45-49	\$9.11	\$17.22	\$13.90	\$25.90	\$15.28	\$28.30
AGE 50-54	\$13.74	\$26.46	\$20.85	\$39.80	\$22.23	\$41.93
AGE 55-59	\$20.39	\$39.77	\$30.81	\$59.73	\$32.19	\$61.85
AGE 60-64	\$29.13	\$57.26	\$43.76	\$85.62	\$45.14	\$87.75
AGE 65-69	\$41.28	\$81.54	\$60.66	\$119.43	\$62.04	\$121.55
AGE 70 AND OLDER	\$53.37	\$105.73	\$77.15	\$152.40	\$78.53	\$154.53
Tobacco						Ì
UNDER AGE 20	\$2.66	\$4.32	\$4.55	\$7.20	\$6.44	\$10.35
AGE 20-24	\$3.23	\$5.46	\$5.38	\$8.87	\$7.28	\$12.02
AGE 25-29	\$4.12	\$7.23	\$6.59	\$11.29	\$8.49	\$14.44
AGE 30-34	\$5.21	\$9.41	\$8.16	\$14.44	\$10.06	\$17.59
AGE 35-39	\$6.86	\$12.72	\$10.60	\$19.31	\$12.50	\$22.46

\$22,45 \$43,90

\$9.80 \$18.59 \$14.94 \$27.99 \$16.84 \$31.14

\$33.67 \$66.33 \$50.62 \$99.34 \$52.51 \$102.49

\$48.40 \$95.78 \$72.43 \$142.97 \$74.33 \$146.12

\$68.86 \$136.71 \$100.91 \$199.93 \$102.80 \$203.08

\$89.24 \$177.46 \$128.69 \$255.49 \$130.59 \$258.64

\$33.83

\$65.77 \$35.72 \$68.82

1475 Kendale Blvd., P.O. Box 2560, East Lansing, MI 48826-2560 | 888-888-4167 | Fax: 517-203-2914 | messa.org

Rev. 09/14/23 Pr. 09/23 - 1 PDF

ADDITIONAL LIFE & AD&D COVERAGE- ADMINISTRATION





Saline Area Schools provides this valuable benefit at no cost to you.

All Full-Time Administrators

Term Life and AD&D Insurance

Safeguard the most important people in your life.

Think about what your loved ones may face after you're gone. Term life insurance can help them in so many ways, like covering everyday expenses, paying off debt, and protecting savings. AD&D provides even more coverage if you die or suffer a covered loss in an accident.

AT A GLANCE:

- A cash benefit of two times basic annual earnings, rounded to the next higher \$1,000 (\$300,000 maximum) to your loved ones in the event of your death, plus a matching cash benefit if you die in an accident
- A cash benefit to you if you suffer a covered loss in an accident, such as losing a limb or your eyesight
- LifeKeys® services, which provide access to counseling, financial, and legal support
- TravelConnect® services, which give you and your family access to emergency medical assistance when you're on a trip 100+ miles from home

Benefits Overview | The Lincoln National Life Insurance Company

VOLUNTARY BENEFITS - TERM LIFE





Full-Time Employees of Saline Area Schools

Benefits At-A-Glance

Term Life Insurance

The Lincoln Term Life Insurance Plan:

- Provides a cash benefit to your loved ones in the event of your death
- Features group rates for Saline
 Area Schools employees
- Includes LifeKeys® services, which provide access to counseling, financial, and legal support services
- Also includes TravelConnect® services, which give you and your family access to emergency medical assistance when you're on a trip 100+ miles from home

Employee	T
Newly hired employee guaranteed coverage amount	\$200,000
Continuing employee guaranteed coverage annual increase amount	Choice of \$10,000 or \$20,000
Maximum coverage amount	4 times your annual salary (\$200,000 maximum in increments of \$10,000)
Minimum coverage amount	\$10,000
Spouse	
Newly hired employee guaranteed coverage amount	\$50,000
Continuing employee guaranteed coverage annual increase amount	Choice of \$5,000 or \$10,000
Maximum coverage amount	50% of the employee coverage amount (\$50,000 maximum in increments of \$5,000)
Minimum coverage amount	\$5,000
Dependent Children	
6 months to age 19 (to age 25 if full-time student) guaranteed coverage amount	\$10,000
Age 14 days to 6 months guaranteed coverage amount	\$250

The Lincoln National Life Insurance Company

VOLUNTARY BENEFITS- TERM LIFE



What your benefits cover

Employee Coverage

Guaranteed Life Insurance Coverage Amount

- Initial Open Enrollment: When you are first offered this coverage, you can choose a coverage amount up to \$200,000 without providing evidence of insurability.
- Annual Limited Enrollment: If you are a continuing employee, you can increase your coverage amount by \$10,000 or \$20,000 without providing evidence of insurability. If you submitted evidence of insurability in the past and were declined for medical reasons, you may be required to submit evidence of insurability.
- If you decline this coverage now and wish to enroll later, evidence of insurability may be required and may be at your own expense.
- . You can increase this amount by up to \$20,000 during the next limited open enrollment period.

Maximum Life Insurance Coverage Amount

- You can choose a coverage amount up to 4 times your annual salary (\$200,000 maximum) with evidence of insurability.
 See the Evidence of Insurability page for details.
- The maximum coverage amount for employees 70 and older who are electing coverage for the first time is \$50,000.
- Your coverage amount will reduce by 35% when you reach age 65; an additional 25% of the original amount when you
 reach age 70; and an additional 15% of the original amount when you reach age 75.

Spouse Coverage - You can secure term life insurance for your spouse if you select coverage for yourself.

Guaranteed Life Insurance Coverage Amount

- Initial Open Enrollment: When you are first offered this coverage, you can choose a coverage amount up to 50% of your coverage amount (\$50,000 maximum) for your spouse without providing evidence of insurability.
- Annual Limited Enrollment: If you are a continuing employee, you can increase the coverage amount for your spouse by \$5,000 or \$10,000 without providing evidence of insurability. If you submitted evidence of insurability in the past and were declined for medical reasons, you may be required to submit evidence of insurability.
- If you decline this coverage now and wish to enroll later, evidence of insurability may be required and may be at your own expense.
- You can increase this amount by up to \$10,000 during the next limited open enrollment period.

Maximum Life Insurance Coverage Amount

- You can choose a coverage amount up to 50% of your coverage amount (\$50,000 maximum) for your spouse with evidence of
 insurability.
- . Coverage amounts are reduced by 35% when an employee reaches age 65

Dependent Children Coverage - You can secure term life insurance for your dependent children when you choose coverage for yourself.

Guaranteed Life Insurance Coverage Options: \$10,000

Life Insurance Benefits At-A-Glance

VOLUNTARY BENEFITS- TERM LIFE



Additional Plan Benefits

Accelerated Death Benefit	Included
Premium Waiver	Included
Conversion	Included
Portability	Included

Benefit Exclusions

Like any insurance, this term life insurance policy does have exclusions. A suicide exclusion may apply. A complete list of benefit exclusions is included in the policy. State variations apply.

This is not intended as a complete description of the insurance coverage offered. Controlling provisions are provided in the policy, and this summary does not modify those provisions or the insurance in any way. This is not a binding contract. A certificate of coverage will be made available to you that describes the benefits in greater detail. Refer to your certificate for your maximum benefit amounts. Should there be a difference between this summary and the contract, the contract will govern.

LifeKeys* services are provided by ComPsych* Corporation, Chicago, IL. TravelConnectSM travel assistance services are provided by On Call International, Salem NH. On Call International must coordinate and provide all arrangements in order for eligible services to be covered. ComPsych* and On Call International are not Lincoln Financial Group companies and Lincoln Financial Group does not administer these Services. Each independent company is solely responsible for its own obligations. Coverage is subject to contract language that contains specific terms, conditions, and limitations.

Insurance products (policy series GL1101) are issued by The Lincoln National Life Insurance Company (Fort Wayne, IN), which does not solicit business in New York, nor is it licensed to do so. Product availability and/or features may vary by state. Limitations and exclusions apply.



©2019 Lincoln National Corporation LCN-2016746-020518 R 1.0 - Group ID: 5ALINESCHL

Life Insurance Benefits At-A-Glance

LFE-ENRO-BRC001-MI

VOLUNTARY BENEFITS- AD&D



Full-Time Employees of Saline Area Schools

Benefits At-A-Glance

AD&D Insurance

The Lincoln AD&D Insurance Plan:

- Provides a cash benefit to your loved ones if you die in an accident
- Provides a cash benefit to you if you suffer a covered loss in an accident
- Features group rates for Saline
 Area Schools employees
- Includes LifeKeys® services, which provide access to counseling, financial, and legal support
- Also includes TravelConnect[∞] services, which give you and your family access to emergency medical assistance when you're on a trip 100+ miles from home

Employee	
Maximum coverage amount	5 times your annual salary (\$200,000 maximum) in \$10,000 increments
Minimum coverage amount	\$10,000

Your employee AD&D coverage amount will reduce by 35% when you reach age 65, an additional 25% of the original amount when you reach age 70, and an additional 15% of the original amount when you reach age 75. Benefits end when you retire.

Spouse	
Maximum coverage amount	Up to \$50,000 in \$5,000 increments
Minimum coverage amount	\$5,000

You can secure AD&D insurance for your spouse if you select coverage for yourself.

The spouse AD&D coverage amount will reduce by 35% when the spouse reaches age 65. Benefits end when you retire.

Dependent Children	
14 days to age 19 (to age 25 if full- time student) Maximum coverage amount	\$10,000
Minimum coverage amount	\$10,000

You can secure AD&D insurance for your dependent children when you choose coverage for yourself.

The Lincoln National Life Insurance Company

VOLUNTARY BENEFITS- AD&D



Safe Driver Benefit	Included
Education Benefit	Included
Spouse Training Benefit	Included
Felonious Assault	Included
Child Care Benefit	Included
Coma Benefit	Included
Common Disaster Benefit	Included
Exposure Benefit	Included
Disappearance Benefit	Included
Common Carrier Benefit	Included
Repatriation Benefit	Included
Enhanced Dismemberment Benefit For Dependent Children	Included
Spouse Critical Period Benefit	Included
Monthly Survivor Benefit	Included
Helmet Benefit	Included
Surgical Reattachment Benefit	Included
Third Degree Burn Benefit	Included
Rehabilitation Reimbursement	Included
24 Hour Coverage	Included

Note: See the policy for details and specific requirements for each of these benefits

Benefit Exclusions

Like any insurance, this AD&D insurance policy does have exclusions. Benefits will not be paid if death results from suicide, or death/dismemberment occurs while:

- Intentionally inflicting or attempting to inflict injury to one's self
- · Participating in a war, act of war, or riot
- Serving on full-time active duty in the armed forces of any state or country (this does not include duty of 30 days or less training in the Reserves or National Guard)
- Flying on any non-commercial airplane or aircraft, such as a hot air balloon or glider (see the contract for details and exceptions)
- Flying on a commercial airline or aircraft as a pilot or crewmember
- . Committing or attempting to commit a felony
- Deliberately inhaling gas (such as carbon monoxide) or using drugs other than those taken as prescribed by a licensed physician
- Driving while intoxicated, impaired, or under the influence of drugs

In addition, this AD&D insurance policy does not cover sickness or disease, including the medical and surgical treatment of a disease.

A complete list of benefit exclusions is included in the policy State variations apply.

This is not intended as a complete description of the insurance coverage offered. Controlling provisions are provided in the policy, and this summary does not modify those provisions or the insurance in any way. This is not a binding contract. A certificate of coverage will be made available to you that describes the benefits in greater detail. Refer to your certificate for your maximum benefit amounts. Should there be a difference between this summary and the contract, the contract will govern.

LifeKeys® services are provided by ComPsych® Corporation, Chicago, IL. TravelConnectSM travel assistance services are provided by On Call International, Salem NH. On Call International must coordinate and provide all arrangements in order for eligible services to be covered. ComPsych® and On Call International are not Lincoln Financial Group companies and Lincoln Financial Group does not administer these Services. Each independent company is solely responsible for its own obligations. Coverage is subject to contract language that contains specific terms, conditions, and limitations.

Insurance products (policy series GL1101) are issued by The Lincoln National Life Insurance Company (Fort Wayne, IN), which does not solicit business in New York, nor is it licensed to do so. Product availability and/or features may vary by state. Limitations and exclusions apply.



© 2018 Lincoln National Corporation - LCN-2016756-020518-07 - R1.0 - Group ID: SALINESCHL

AD&D Insurance At-A-Glance

VOLUNTARY BENEFITS - LEGAL SHIELD





Plan Benefits

The legal and identity theft plans provide employees with a number of benefits, all of which are listed in detail in the plan contract.

Employees Can Call Their Provider Law Firm

One of the most important and valuable benefits of the membership is the ability to talk with a lawyer about any personal legal issue employees might encounter.

- · Any personal legal matter
- · Phone call made on their behalf
- · Letter written on their behalf
- · Review a contract or legal document
- Will prepared
- · Assistance with traffic citations
- 24/7 emergency access for covered situations
- 25% Preferred Member Discount
- ...and more!

Plan benefits differ in certain states and provinces. Please consult membership contract or brochure for more details and for benefit exclusions.

Employees Have Identity Theft Experts on Their Side

Identity theft is when someone uses your personal identifying information, like your name and Social Security Number, without your permission, to commit fraud or other crimes. It's one of the fastest growing crimes in North America today. The FTC estimates that as many as 9 million Americans fall victim to identity theft each year. A victim of identity theft could face any number of issues such as lost job opportunities, issues getting a loan, issues over unreported income, harassment from debt collectors, or even face arrest for crimes the identity thief committed.

Coverage that will help protect against, and resolve, identity theft issues:

- · Identity theft advisor
- Credit report review
- Consultation/Advice
- · Credit monitoring
- Restoration Services
- Monday through Friday 7 am 7 pm CT
- 24/7 emergency access for covered situations

Where to Direct Employees Who Have Questions

Any employees who have additional questions may log onto mylegalshield.com or myidshield.com for further assistance.

Web Enrollment Website: LegalShield/IDShield Enrollment/ Pricing

VOLUNTARY BENEFITS - Marpai/ Maestro Health FSA





Using a Flexible Spending Account (FSA).

Here's what you need to know.

What is an FSA? An FSA is an employee benefit that allows you to conveniently save money on your healthcare and dependent daycare expenses. You don't have to pay taxes on the money you contribute to these accounts, which results in more take-home pay for you. There are two types of Flexible Spending Accounts—if your employer offers both types of plans, you can enroll in one or both.

- 1
- Healthcare FSA—covers the healthcare-related items you purchase that your insurance doesn't cover—like laser eye surgery, bandages, sunscreen and contact solution.
 - · You can elect up to \$3,050 for the plan year.
 - You will have full access to your funds on the first day of the plan year. (This account is pre-funded.)
 - You, your qualifying spouse and dependents can use this account—even if they are not covered by your health plan.
- 2
 - **Dependent Care FSA**—covers things like childcare and elder care.
 - · You can elect up to \$5,000 for the plan year.
 - You will have access to the funds in your Dependent Care account as they are deducted from your account each paycheck.
 - Your child (under the age of 13), spouse or relative who qualifies and is physically or mentally unable to provide care for themselves is covered.

Note: Marpai Health representatives are not tax advisors. Please consult your tax advisor for details.



2

MEDICAL APPOINTMENT OPTIONS

Know where to go

Not sure where to go when you're sick and you can't get an appointment with your doctor? You have options – review them now so you can make the best choice when you need medical care.

ONLINE VISITS



MESSA and Blue Cross Online Visits have partnered to provide convenient, affordable care for minor, nonemergency illnesses and therapy sessions.

- · Mental health visits and counseling
- Sinus or respiratory infection
- · Cold or flu
- Seasonal allergies
- · Urinary tract infection
- Eye irritation or redness
- Strains and sprains
- Pink eye
- Rash
- Skin wound

Go to messa.org/messaonlinevisits.

URGENT CARE



Handles problems that need immediate attention but aren't life-threatening or emergencies. Average cost per visit: \$120

- Stitches
- Back pain
- · Mild asthma symptoms
- Strains and sprains
- · Nausea, vomiting, diarrhea
- Bumps, cuts, scrapes
- · Cough, sore throat
- Ear or sinus pain
- Eye swelling, irritation
- Insect/animal bites
- Allergies

ER



Provides fast, life-or-limb-saving care.

If in doubt, call 911 or go to the closest ER.

Average cost per visit: \$1,413

- Sudden or unexplained loss of consciousness
- Persistent chest pain
- Signs of a stroke
- Severe shortness of breath
- High fever
- Coughing up or vomiting blood
- Cut or wound that won't stop bleeding
- · Broken bone or dislocated joint
- Severe pain, particularly in abdomen
- Serious burns
- Head trauma

About MESSA coverage

All medical services are subject to the terms of your MESSA plan, including deductibles and applicable copayments or coinsurance.

If you have questions about your coverage, call MESSA's Member Service Center at 800.336.0013.



SMARTPHONE ACCESS

Access your MESSA card from your smartphone.

Download your MESSA card from the MyMESSA secure member portal at messa.org so you'll always have it handy.

You can also print extra copies of your card for family members on your plan.

Questions? Call MESSA's award-winning Member Service Center in East Lansing at 800.336.0013 for expert, friendly help.

MESSA CONTACT INFORMATION



messa.org



Free MESSA resources for you

Member Service Center | 800.336.0013

Our Member Service Center is available Monday through Thursday, 8 a.m. to 5:30 p.m and Fridays, 8 a.m. to 5 p.m. Our member service specialists are experts at answering questions about your plan and helping with claims.

Your MESSA field representative | 800.292.4910

Monica McKay is your local field representative. She can explain benefits and answer questions, attend meetings or arrange visits from other MESSA experts, including nurse educators. Email Monica at **mmckay@messa.org**.

Case management programs | 800.336.0022, prompt 3

MESSA members and their dependents who have asthma, diabetes or cardiovascular conditions can get information and support from nurse educators to help set and reach health goals.

Medical case management | 800.441.4626

MESSA's medical case management nurses can help members and dependents with a catastrophic injury or serious illness get access to the right care at the right time and return to their highest quality of life.


Health promotion consultant | 800.292.4910

MESSA's health promotion consultant can help you and your coworkers develop or strengthen a worksite wellness program.



WHO SHOULD I CALL?





Most of the day to day administration of your employee benefits coverage can be accomplished directly with the insurance providers either through their websites or customer service telephone numbers.

For additional information and assistance, visit our website:

https://www.salineschools.org/departments/human-resources/

MESSA ONLINE ENROLMENT

MyMESSA Account 800.336.0013



MESSA MEDICAL & Rx

MyMESSA Account

Medical Plans

Find In-Network Provider

Prescription Drug Plans

800.336.0013



MESSA DENTAL

<u>Delta Dental</u> <u>Find In-Network Provider</u> 800.336.0013



MESSA VISION

VSP Find In-Network Provider 800.336.0013



Marpai/MAESTRO HEALTH
Healthcare, Limited Purpose
& Dependent Care Flex
Spending Accounts

Maestrohealth.com

888.488.5054



LINCOLN FINANCIAL GROUP TERM LIFE & AD&D

LFG Online Service Center 800.423.2765



LEGALSHIELD & IDShield PROTECTION

Legal Shield Website 855.907.0729



HEALTH EQUITY
Health Savings Account
Administration

Online Member Portal 866.346.5800

Health**Equity**

Saline Area Schools Department of Human Resources | Contact Information

Karle Downing, Benefits Coordinator

Phone: 734.401.4009

Fax: 734.401.4096

Email: downingk@salineschools.org







This Benefits Guide is intended to provide a general summary of benefits but does not include all coverage details or plan requirements. The terms of the plan are governed by legal plan documents, including but not limited to Summary Plan Descriptions (SPDs), insurance contracts and certificates of coverage. Please refer to the legal plan documents for detailed information regarding your benefits. While every effort was taken to ensure the accuracy of the information in this Benefits Guide, errors are always possible. In the event of a discrepancy between the Guide and the plan documents, the terms of the plan documents will prevail.

